# THOMAS II



2140 SQ.FT.



3-6 BEDROOMS

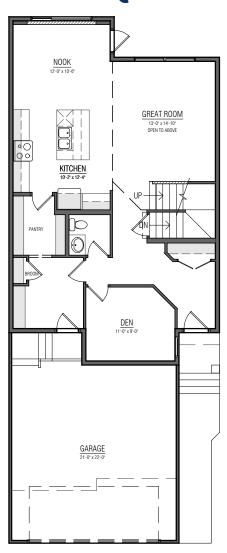


2.5 BATHROOMS

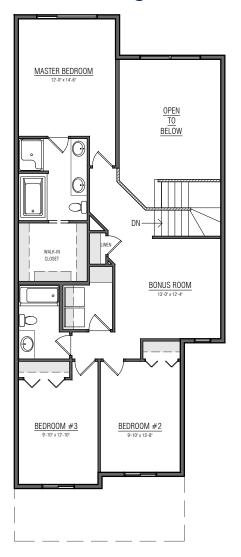
26'



MAIN FLOOR **998 SQ.FT.** 



UPPER FLOOR
1142 SQ.FT.



## OTHER **ELEVATIONS**

PRAIRIE CONTEMPORARY



HERITAGE MODERN - SECORD



TRADITIONAL FARMHOUSE - SECORD



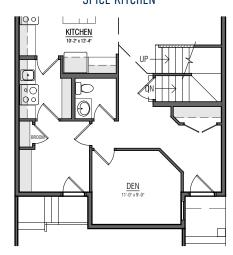


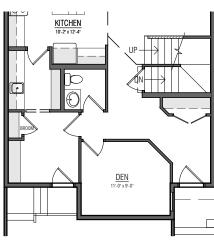
Copyright © Lincolnberg Master Builder, 2020. Revised April 14, 2023 9:29 AM. This plan is the property of Lincolnberg Master Builder. Floorplans, specifications and dimensions shown are approximate, and are subject to change without notice. All rights reserved, including the right to reproduction in whole or in part. Rendering(s) are artist concept only. E. & O.E.

### **THOMAS II OPTIONS**

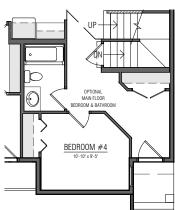
# MAIN FLOOR OPTIONS

### SPICE KITCHEN BUTLER'S PANTRY

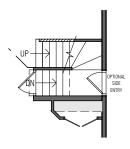




#### 4TH BEDROOM & FULL BATHROOM

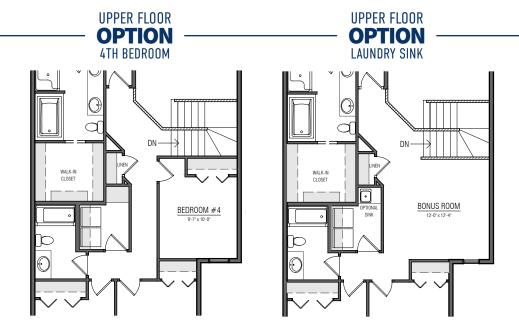


#### SIDE ENTRANCE





### **THOMAS II OPTIONS**





### **THOMAS II OPTIONS**

# DEVELOPMENT (20.00 FT

# BASEMENT SUITE DEVELOPMENT 748 SQ. FT.

